WELCOME TO #WCETWEBCAST

November 14, 2018

The webcast will begin shortly.

There is no audio being broadcast at this time.

An archive of this webcast will be available on the SAN website next week.

YouTube URL: https://youtu.be/Vyatc8Z3MwA









NC-SARA REPORTING 2018 FINDINGS ENROLLMENT/OUT OF STATE LEARNING PLACEMENTS

November 14, 2018



WELCOME!

Use the question box for questions and information exchange.

Archive, PowerPoint, and Resources will be available next week on the SAN website.

PowerPoint can be downloaded in the handouts pane.

Follow the Twitter feed: #WCETWebcast.



Cheryl Dowd
Director, State Authorization Network (SAN)
WCET

cdowd@wiche.edu



QUESTIONS FROM THE AUDIENCE

If you have a question during the presentation, please add your questions to the question box.

We will monitor the question box and have time for Q&A at the end of the presentation.











MODERATOR

Name: Cheryl Dowd

Title: Director, State Authorization Network (SAN)

Org: WCET

Name: Dan Silverman

Title: Assistant Director, State Authorization Network (SAN)

Org: WCET

PRESENTERS



Marianne Boeke,
Associate Director for
Policy Research and
State Support
NC-SARA



Terri Taylor Straut, CEO & Solution Architect Ascension Consulting Group





Agenda



- SARA Requirements
- History & Methodology
- Enrollment Report Finding
- Out-of-State Learning Placement Report Findings
- Reporting Requirements for 2019
- Questions from Audience


The reports are available at http://nc-sara.org/content/Data_Info





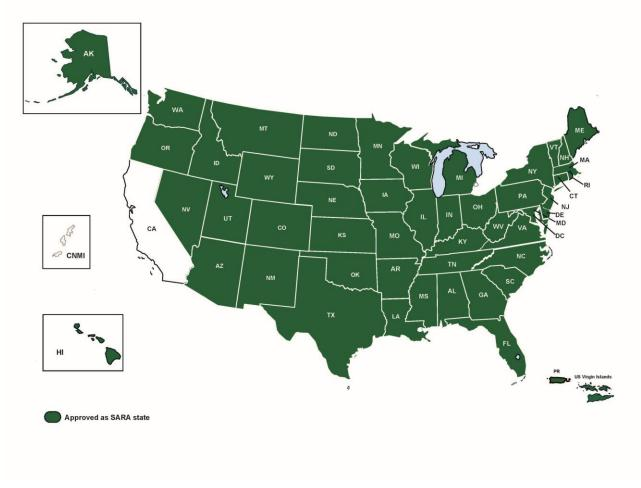
SARA a negotiated compromise

- Institutions' goals.
- Regulators' concerns.
- Others:
 - Accreditors.
 - Regional compacts.
 - National commission.



SARA Requirements The Current SARA Landscape





Enrollment Report History & Methodology



- 2016 Enrollment (Did <u>not</u> report cells smaller than 10)
- 2017 Enrollment
- 2018 Enrollment & Out-of-State Learning Placements

Timeline of Reporting Enrollment to IPEDS and NC-SARA:

Fall 2015	Student Enrollment	Report to IPEDS	
Spring 2016			Report to NC-SARA
Fall 2016	Student Enrollment	Report to IPEDS	
Spring 2017			Report to NC-SARA
Fall 2017	Student Enrollment	Report to IPEDS	
Spring 2018			Report to NC-SARA



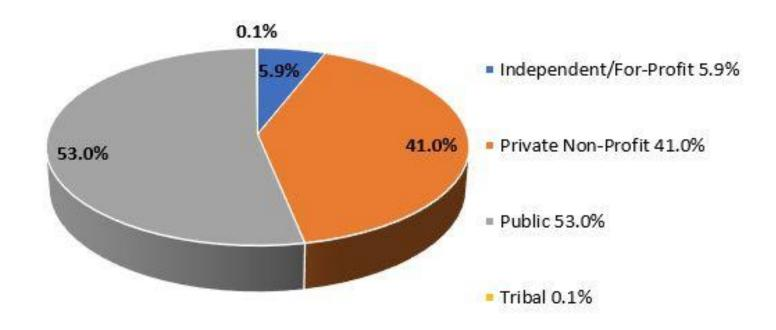


Year	Number of Institutions Operating Under SARA	Number of Institutions Reporting to NC-SARA	Number of Institutions Reporting Distance Education Enrollments
2017	1,494	1,477	1,394
2018	1,804	1,791	1,778
Increase	310	314	384

Enrollment Report Institutions by Sector



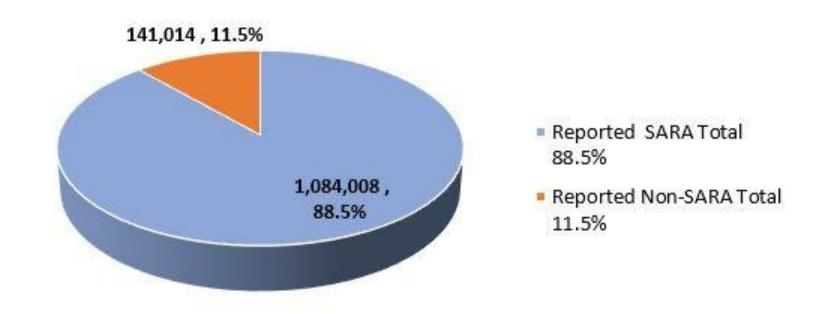
2018 Reporting Institutions by Sector



Enrollment Report Reported SARA Enrollment



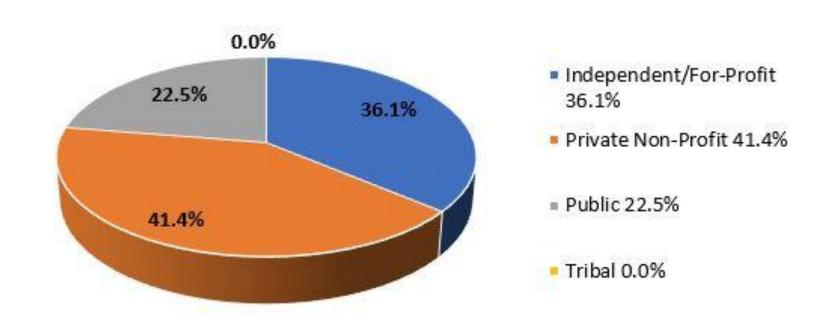
Reported SARA Enrollment



Enrollment Report Reported Enrollment by Sector



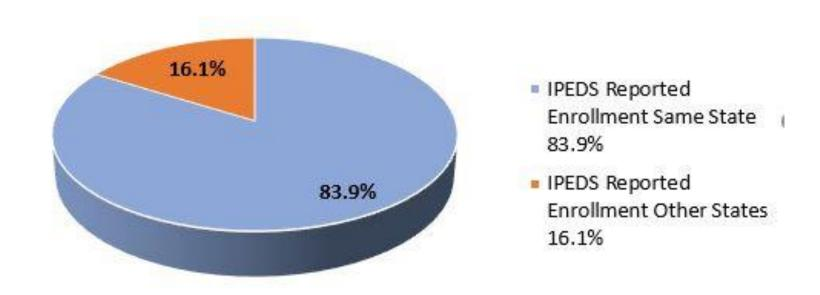
Reported Enrollment by Sector



Enrollment Report 2016 IPEDS Reporting

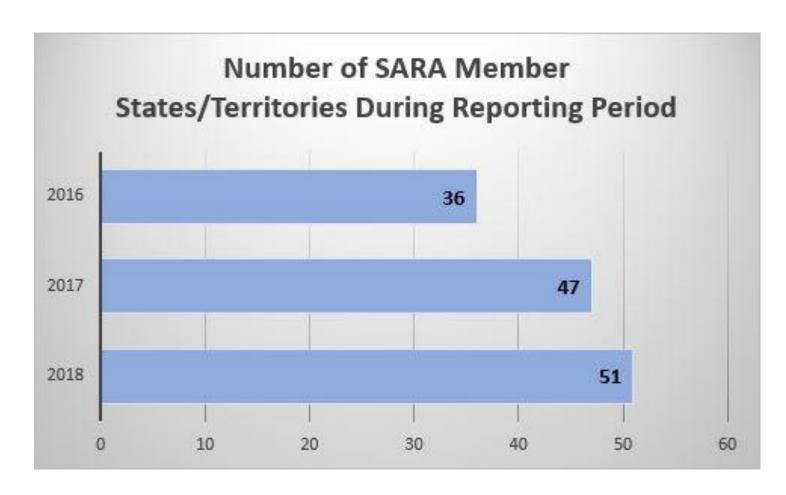


2016 IPEDS Public Institutions' Exclusively Distance Education Enrollment



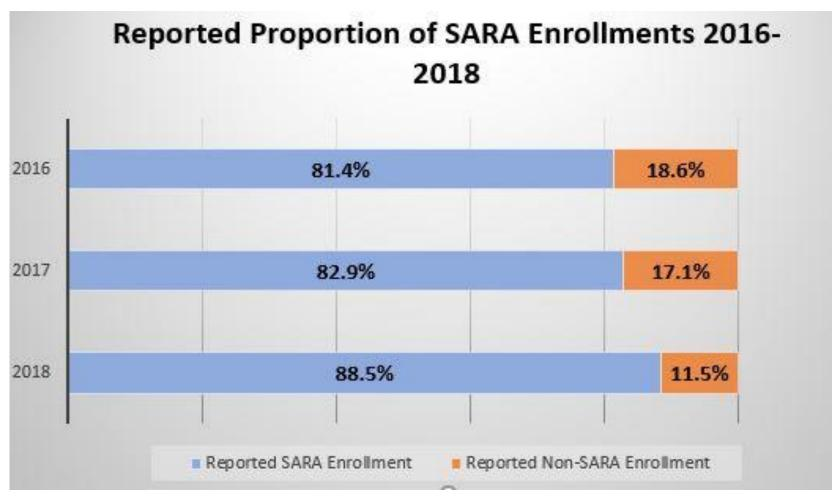
Enrollment Report Data Trends: Spring 2016-Spring 2018





Enrollment Report Data Trends: Spring 2016-Spring 2018





Enrollment Report Reporting Challenges



IPEDS Related Challenges:

- Conflict between IPEDS and institutional definitions of distance education course.
- Confusion about instructions to report in-state (home state) enrollment.
- Confusion about how to report military students (APO, etc.).
- Confusion about how to report enrollment in the U.S. territories.
- Inconsistent use of the "Other Location" field in the current NC-SARA survey.

Enrollment Report Reporting Challenges



Other Reporting Challenges:

- Difficulty completing the NC-SARA survey accurately due to inconsistency in how data is displayed. (Alpha by name)
- Variation in institutions' enrollment patterns.
- Inability to capture summer enrollments.
- Some institutions deviate from the requested reporting strategy.
 (Cell size)

Out-of-State Learning Placement Report Background



What are Learning Placements?

Learning placements (e.g., clinical rotations, student teaching, internships, etc.) are important parts of many instructional programs. Though learning placements occur in a variety of disciplines, they are particularly common in certain fields, such as health-related disciplines and education. In addition, learning placements are often a required part of obtaining a degree and/or license to practice a profession.

Out-of-State Learning Placement Report Background



Commitments made to State Regulators

- NC-SARA promised to create a process for collecting and reporting OOSLP similar to enrollment during the formation of SARA.
- Assists institutions to better attend to and meet professional licensure obligations.
- Helps institutional staff comply with federal regulations affecting participation in Title IV aid.

Out-of-State Learning Placement Report Classification of Instructional Programs



	nal Center for ation Statistics
	CIP 2000: List By Program Area (2-Digit CIP)
	Select a Program Area
13) Education	
	<u>Clear Page</u>
	EDUCATION. Instructional programs that focus on the theory and practice of learning and teaching, and related research, administrative and support services.
<u>13.</u>	EDUCATION. Instructional programs that focus on the theory and practice of learning and teaching, and related research, administrative and support services.
(22222)	PSYCHOLOGY. (Report under 42. Series)
(-1111)	SOCIAL SCIENCES. (Report under 45. Series)
13.01	Education, General. Instructional content is defined in code 13.0101.
13.0101	Education, General. A program that focuses on the general theory and practice of learning and teaching; the basic principles of educational psychology; the art of teaching; the planning and administration of educational activities; school safety and health issues; and the social foundations of education. (Occupational Crosswalk)
13.02	Bilingual, Multilingual, and Multicultural Education. Instructional content for this group of programs is defined in codes 13.0201- 13.0299.
13.0201	Bilingual and Multilingual Education. A program that focuses on the design and provision of teaching and other educational services to bilingual/bicultural children or adults, and/or the design and implementation of educational programs having the goal of producing bilingual/bicultural individuals. Includes preparation to serve as teachers and

11/14/2018 Webcast 22

administrators in bilinqual/bicultural education programs. (Occupational Crosswalk)



23

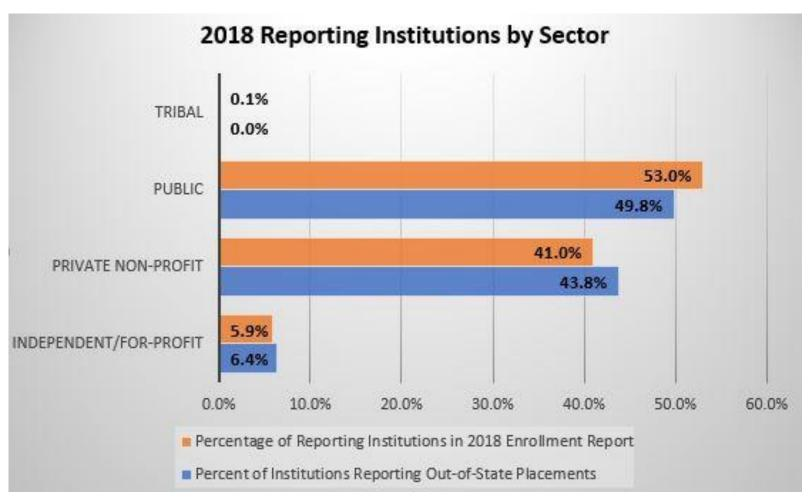
Out of State Learning Placement Report Pilot Year Findings

Summary:

- 297 institutions reported student placements:
 - 16% of SARA participating institutions reported.
 - 25% of those who reported were SAN members.
- 32,931 total placements reported.
- We got a lot of feedback.
 - Comments have been incorporated into recommendations for next year.
- Transparency in reporting OOSLP has long been a goal.
- It was a successful Pilot.

Out-of-State Learning Placement Report Pilot Year Findings





Out-of-State Learning Placement Report OOSLP & Enrollment Pilot Year Findings



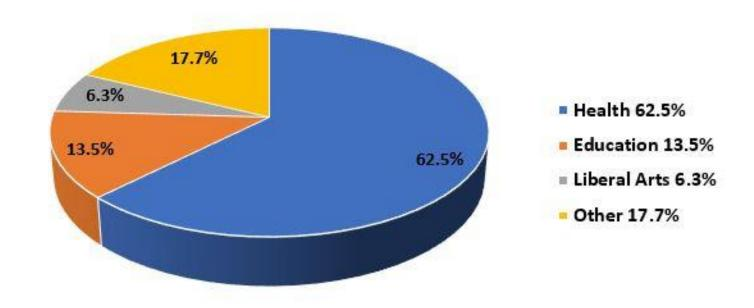
Sector	Number of Institutions Reporting OOSLP	% of Total Institutions Reporting OOSLP	Number of Institutions Reporting Enrollment	% of Total Institutions Reporting Enrollment
Tribal	0	0.0%	2	.1%
Public	148	49.8%	950	53.0%
Private Non-Profit	130	43.8%	735	41.0%
Independent For-Profit	19	6.4%	104	5.9%
Total	297	100.0%	1,791	100.0%

Out-of-State Learning Placement Report Pilot Year Findings



26

Out-of-State Learning Placements Reported



Out-of-State Learning Placement Report Recommendations



- Evaluate the format and usability of the online survey form.
- Change the language of the form to match the NCES language used. (CIP Program Area)
- Communicate how to 'save' more prominently in the instructions and/or on the form itself.
- Keep the Comments field.
- Review the communications provided to participating institutions for consistency, clarity and usability.



Reporting Requirements for 2019

- Out-of-State Learning Placement reporting will be required.
- In-State Enrollment will be required.
- Timing of Reporting Window may shift.





CONTACT INFORMATION

Presenter contact information:

Marianne Boeke, Associate Director for Policy Research & State Support mboeke@nc-sara.org

Terri Taylor Straut, CEO & Solution Architect

AscensionConsultingGroup.com

Terri@AscensionConsultingGroup.com

+1 720-252-9956





LEARN MORE AND STAY CONNECTED

Visit WCET's website to learn about our Focus Areas, Initiatives, Events, Membership and Sponsorship:

http://wcet.wiche.edu/

Join WCET: learn more about the benefits of joining our national community:

http://wcet.wiche.edu/join-wcet

Visit the SAN website to learn more about our topic areas and research!

http://wcetSAN.wiche.edu

Join SAN: learn more about benefits, services and events:

http://wcetSAN.wiche.edu/membership

State Authorization 101 About SAN Membership Events Resources





LEARN MORE AND STAY CONNECTED

Webcast: SANsational Award Winners
Part 1- Licensure Programs
November 28, 2018

Time: 2:00PM ET, 1:00PM CT, 12:00PM MT, 11:00AM PT, 10:00AM AT

Award winners from Mount Saint Mary's University and the University of Phoenix will share their exceptional processes to manage Licensure Programs!

Register Here!

WCET/SAN Basics Workshop

March 6-7, 2019

Arlington, VA

(Washington DC Metro Area)

Workshop: UVA Darden Sands Center

Hotel: Key Bridge Marriott

Register Here!







ADDITIONAL INFORMATION AND RESOURCES

Access to the resources discussed during this webcast, including the archive, will be available next week on the SAN Website.

Resources: Past Webinars





THANK YOU SUPPORTING
MEMBERS FOR YOUR
COMMITMENT TO WCET
AND E-LEARNING

Colorado State University

Cooley LLP

Lone Star College System Michigan State
University

University of
Missouri Columbia/Mizzou
Online

University of North Texas



THANK YOU WCET ANNUAL SPONSORS

